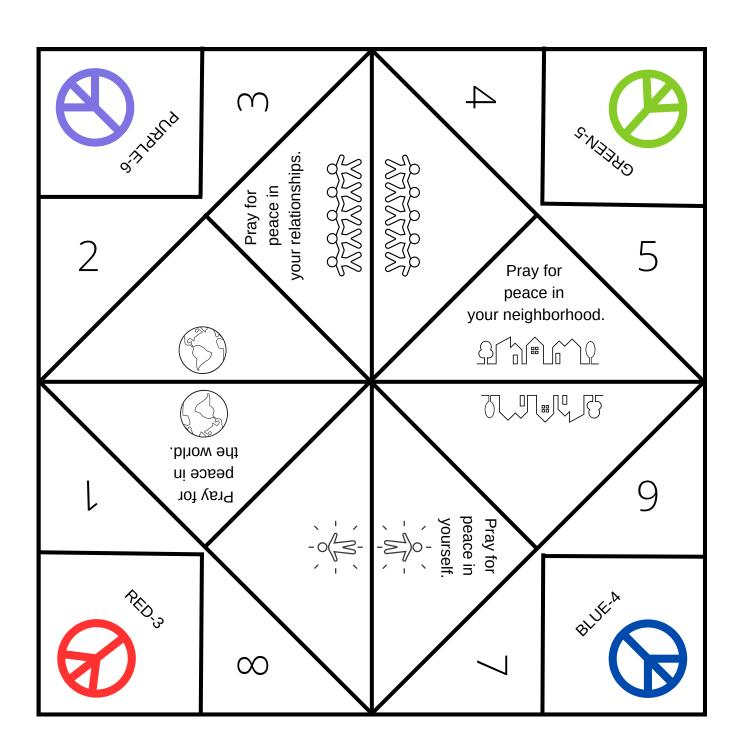
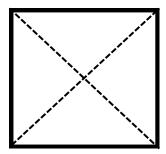
Prayer Square for Peace

Write your own prayers for peace in the triangles next to numbers 2, 4, 6, 8. Color and cut out your square. Follow the instructions to fold and use your prayer square.



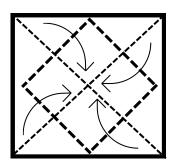
Instructions

1



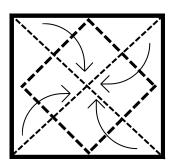
With pictures face down, fold on both diagonal lines. Unfold.

4



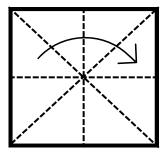
Once again, fold all corners to the center.

2



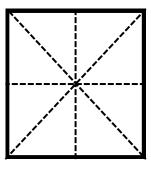
Fold all four corners to the center.

5



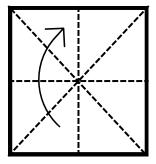
Fold paper in half and unfold.

3



Turn paper over.

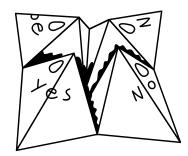
6



Fold in half from top to bottom.

Do not unfold.

7



Slide thumbs and forefingers under the squares. Move the prayer square back and forth to play.

Choose a color, and move the square as you spell out each letter in the color name.

Choose a number and move the square that many times.

Choose a number, open to read the prayer suggestion inside, and pray for peace!

Try playing and praying with a friend!